

# AEG POWER THE RIGHT UPS FOR EVERY APPLICATION

04-05

Product overview

Surge protection

07-09

Surge protection for home/small office

10-11

**UPS** technology

Compact UPS for home/ small office/SMB/IT

32-37

Extensions and accessories

Service packages

Configurator

**AEG Power Solutions** provides tailored solutions to customers' needs for protection against network faults and the problems caused by data loss and downtime costs. We assist our clients in all aspects of securing and controlling their electricity supply.

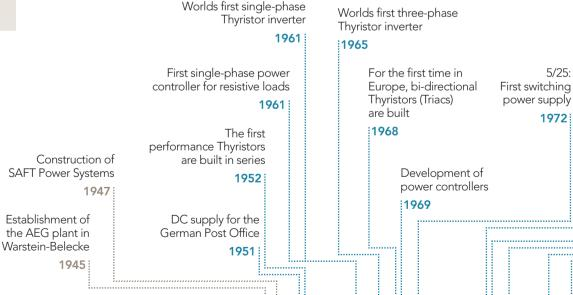
#### "Plug & Safe" possibilities

Our product range extends from surge protection for home and office to UPS systems for industry.

We deliver UPS devices for home use, compact rack mounted UPS systems and equipment for small and medium IT concerns and "Plug & Safe" – parallel switching enabled modular UPS systems for data centers and for industry.

#### **Product Support**

**AEG Power Solutions** is a customer oriented, experienced company that is always there for you. The simple expansion of products, reliable delivery and business oriented service and support packages allows you to realize your individual protection requirements.



Founding of "Allgemeine Elektrizitäts Gesellschaft (AEG)"

1883

Establishment of







### Experience and continuity

For over 60 years, AEG Power Solutions has been a leading provider of reliable and efficient power systems for mission critical applications for customers involved in electricity supply, telecommunications, lighting, transportation, manufacturing, renewable energy and industry.

With over 250 engineers, technicians and project managers, AEG Power Solutions are carrying out pioneering work in research and development and in application engineering. As a result of this ingenuity, AEG Power Solutions currently has more than 70 active patents in the field of electricity supply.

### Field service locations worldwide

With 20 branches and over 50 qualified partners, AEG Power Solutions deliver competent service and on-site support to our customers worldwide in 100 countries.

Our technical teams are able to perform complete turnkey projects for our customers.

On request, we can work on projects for electricity supply, from project management planning through to final installation, whether it is a new plant, an expansion or a retro fit out.

Talk to us!

Protect 3.: Worldwide, the first UPS with 100 % digital control

1995

Thyro-P: Digital power controller

1999

Protect RCS: Rectifier, battery charge and DC power supply for all industrial applications

2007

ecopx:

Hybrid emergency power supply with solar and wind energy

2009

Protect PV.250: Solar central inverters with operating efficiency of 98.7 %

2010

Thyrobox PI: Power supply system with 10–20 % higher output for polysilicon production

2010

Protect Blue: 3 level IGBT (rectifier and inverter) UPS developed specifically for Large Data Centers

2012

Thyrosoft: First soft starter motor


1984

Profitec S: First rectifier with microprocessor

1985

First UPS with IGBT transistor (single and three phase)

1988



#### SURGE PROTECTION FOR HOME AND SMALL OFFICE



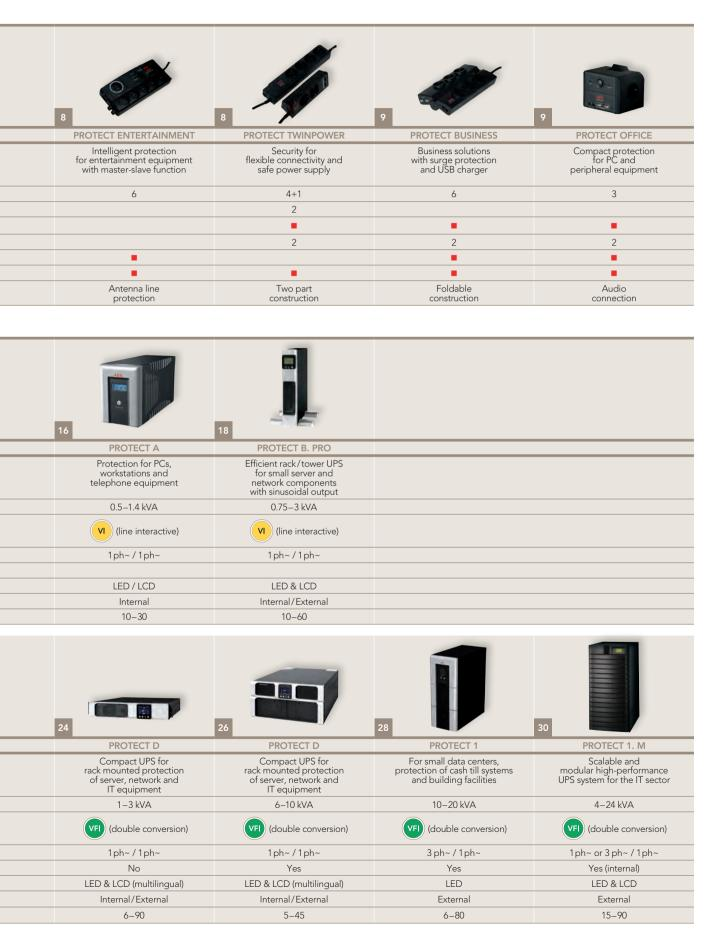




#### COMPACT UPS FOR HOME/SMALL OFFICE/SMB/IT

page	12	ABO ABO	
	PROTECT HOME	PROTECT ALPHA	
	Complete protection for multimedia applications	Suitable protection for SoHo applications, telephone equipment, NAS systems, PCs	
Output power	0.6 kVA	0.45-1.2 kVA	
Technology according to IEC 62040-3	(offline)	(line interactive)	
Input/output	1ph~ / 1ph~	1ph~/1ph~	
Parallel operation			
Display	LED	LED	
Battery system	Internal	Internal	
Typical autonomy time (min.)	10	5–20	

20	22	
PROTECT C	PROTECT C	
Tower UPS for sensitive networks, intranet and internet servers	Tower UPS for sensitive networks, small computer centers	
1–3 kVA	6-10 kVA	
(double conversion)	(double conversion)	
1ph~ / 1ph~	1ph~ / 1ph~	
No	Yes	
LED & LCD (multilingual)	LED	
Internal/External	Internal/External	
5–90	5–90	
	PROTECT C  Tower UPS for sensitive networks, intranet and internet servers  1–3 kVA  VFI (double conversion)  1ph~/1ph~  No  LED & LCD (multilingual)  Internal/External	PROTECT C  Tower UPS for sensitive networks, intranet and internet servers  1-3 kVA  Tower UPS for sensitive networks, small computer centers  1-3 kVA  Tower UPS for sensitive networks, small computer centers  1-3 kVA  Tower UPS for sensitive networks, small computer centers  1-7 kVA  Tower UPS for sensitive networks, small computer centers  1-7 kVA  Tower UPS for sensitive networks, small computer centers  1-7 kVA  Tower UPS for sensitive networks, small computer centers  1-8 kVA  Tower UPS for sensitive networks, small computer centers  1-8 kVA  Tower UPS for sensitive networks, small computer centers  1-8 kVA  Tower UPS for sensitive networks, small computer centers  1-8 kVA  Tower UPS for sensitive networks, small computer centers  1-8 kVA  Tower UPS for sensitive networks, small computer centers  1-8 kVA  Tower UPS for sensitive networks, small computer centers  1-8 kVA  Tower UPS for sensitive networks, small computer centers



For higher power ratings please contact your AEG Power Solutions representative

## PROTECTION WHEN THE VOLTAGE RISES

#### High voltage surge high damage

Over 1.7 million lightning flashes were counted in Germany in 2011. The flash frequency was 0.5 to 10 impacts per km² per annum. Under unfavorable conditions, electrical surge damage can still occur up to 3 km from the lightning strike.

#### Surge protection

Household appliances are becoming more valuable, especially as the number of computers and entertainment electronics continues to rise steadily. Devices are of increasing sophistication and quality and are, therefore, more expensive. When a lightning strike occurs, there is an enormous increase in voltage in power supply lines. This over-voltage or surge, may damage any connected devices, destroying or irreparably damaging them.

Even simple switching of a fluorescent lamp fitted with a conventional ballast starter within a household can generate an unwanted power surge.



A single power surge can cause a loss of several thousand Euros. If only small parts are damaged, the entire system often requires replacing. Even if a repair is possible, it is usually difficult and expensive.

Surge protection solutions from AEG Power Solutions, safeguards your valuable equipment cost effectively and protects you from problems and financial loss.

#### Particularly sensitive electronic equipment

- Telephone equipment and routers
- Flat screen TV and LCD screens
- Computers and peripherals
- Satellite receivers
- Games consoles
- Home theater systems

All of our surge protectors are equipped with the latest metal oxide varistors. Connected loads are effectively protected up to 36000 A from impact and current spikes.

While traditional varistors always carried the risk of fire caused by over-voltage, the new generation is characterized by the highest thermal stability, providing an even higher level of protection. This is back up by the KEMA KEUR certificate and the GS seal.

#### AREAS OF APPLICATION

AREAS OF AFFEICATION						
	Protect Basic	Protect Travel	Protect Entertainment	Protect TwinPower	Protect Business	Protect Office
Telephone equipment/Router						
Flat screen TV & receiver				•	•	
Games console					•	•
Computers & peripherals				•	•	
HiFi equipment & speakers				•		
Mobile phones & MP3 players		•		•	-	•
Small household equipment	-		•		•	

### PROTECT BASIC PROTECT TRAVEL





Protect Basic.GE6



Protect Basic.GE7



Protect Travel

#### **Protect Basic**

5 outputs provide room for additional standard safety plugs and remote sockets for the connection of larger plug power supplies. Additional filters serve to mitigate high frequency noise. Cable clutter is avoided with the built-in cable holder (GE7).

Operating status and active surge protection are displayed with two LEDs. Via the power switch, the load is disconnected from the network in order to avoid standby power usage.

#### Main characteristics

- 5 sockets plus 1 or 2 remote outputs e.g. for larger power supplies
- Long power cable (1.8 m) with angled plug
- Resettable circuit breaker
- All outputs fitted with child safety protection
- Fixing options for wall mounting
- LEDs indicate operating status and active surge protection
- Surge protection up to 36000 A
- Full 3-line protection
- 10 year warranty

#### Part numbers

- Protect Basic.GE6: 600 000 7194
- Protect Basic.GE7: 600 000 7196
- Protect Basic.FR7 600 000 7198
- Protect Basic.FR6 600 000 7197
- Protect Basic.UK5 600 000 7190

#### **Protect Travel**

Protect Travel provides surge protection in the smallest places. This makes it ideal for trips or for use in confined spaces.

Often the quality of power in your destination country is not sufficient for your secure power requirements. Play it safe and protect laptops, mobile phones and digital cameras on the road against power surges. With the two integrated USB chargers you will save on the need to carry additional chargers with you.

#### Main characteristics

- 3 surge protected load terminals
- 2 remote, protected USB charging sockets
- Pilot light indicates active surge protection
- Compact size, ideal for travel
- 90° swivel cable
- All outputs fitted with child safety protection
- Surge protection up to 36000 A
- 10 year warranty

#### Part number

• Protect Travel: 600 000 7747



Protect Basic.GE7 Integrated cable organizer



Protect Travel Compact dimensions ideal for travel bag

#### PROTECT ENTERTAINMENT PROTECT TWINPOWER





Protect Entertainment



Protect TwinPower

## Protect Entertainment Protection for home entertainment

Protect your valuable investment and save money on standby costs! With its master-slave function, the Protect Entertainment is especially suitable for modern home theater and multi media equipment.

Once you turn off the main unit (master), Protect Entertainment interrupts the power supply to the peripheral devices (slaves) automatically so that no electricity is wasted on standby. Two constant current carrying sockets provide power to

devices whose power supply should not be broken e.g. hard disk drives or satellite receivers.

In addition, Protect Entertainment also provides surge protection for antenna and network cables so that all of your entertainment equipment is protected against over voltage.

#### Main characteristics

- 1 master and 3 slave sockets, adjustable trigger threshold of master, master-slave function disabled
- 2 permanent electrical outputs

- Over voltage protection for coaxial antenna cables
- Surge protection for network cables (RJ45)
- All outputs fitted with child safety protection
- Surge protection up to 36000 A
- Full 3-line protection
- 10 year warranty

#### Part number

• Protect Entertainment: 600 000 7745



Protect Entertainment Master-Slavefunction switchable so that all outputs deliver power



Protect Entertainment



Protect TwinPower

#### Protect TwinPower Security for flexibility in your application

The Protect TwinPower from AEG Power Solutions offers a flexible solution for desktop surge protection. With 7 power outputs, Protect TwinPower offers enough ports for all peripherals connected to a computer. With its two-piece design, the leads are placed in the most flexible position, the first part with 4 sockets e.g. to supply power for computers, printers and monitors and a desk unit with 3 sockets. You can disconnect the remote part of the TwinPower from the grid to avoid standby charges for your connected devices when they are not being used.

With the two protected USB charging sockets you can, for example, charge most mobile phones and MP3 players

#### Main characteristics

- Two part surge protector strip
- Power switch to turn off the remote gang
- A total of 4 + 3 protected outputs
- 2 protected USB charging sockets
- Easily accessible power switch
- All outputs fitted with child safety protection

- Surge protection up to 36000 A
- Full 3-line protection
- 10 year warranty

#### Part number

Protect TwinPower: 600 000 7749

### PROTECT BUSINESS PROTECT OFFICE









Protect Office

#### Protect Business Space saving business solution

Protect laptops and projectors at conferences.

With its folding mechanism, Protect Business is suitable for use at conferences and on desktops.

Additionally, it offers surge protection via the two integrated USB charging sockets and the data cable (RJ45) socket.

#### Main characteristics

- 6 protected sockets
- 2 protected USB charging sockets

- Surge protection for network cables (RJ45)
- Foldable design for conference tables
- All outputs fitted with child safety protection
- Surge protection up to 36000 A
- Full triple protection
- 10 year warranty

#### Part number

 Protect Business: 600 000 7748

#### Protect Office Compact protection for your PC

Protect Office is the compact power distributor for the desktop. The three power outputs and network connections ensure all round protection for your computer.

During development, compact dimensions were always at the forefront. Additionally, you can connect microphones and speakers directly to the Protect Office avoiding the clutter of cables behind and on your desk. With the central power switch, you can turn off peripheral devices and avoid standby power charges.

#### Main characteristics

- 3 protected outputs, one that is rotatable by 90°
- 2 protected USB charging sockets
- Surge protection for network cables (RJ45)
- Additional connection of microphone and speakers, audio extension cable included.
- Surge protection up to 36000 A
- Full triple protection
- 10 year warranty

#### Part number

• Protect Office: 600 000 7746



Protect Business



Protect Office



Protect Business Foldable for space saving



Protect Office

## TECHNOLOGY PRECISE PROTECTION FOR EVERY APPLICATION

Mains voltage variations occur more often than expected. The consequences of this are crashes, loss of data and cost intensive downtime. The solution is an uninterruptible power supply (UPS) which offers a variety of levels of protection.

#### Uninterruptible power supply

There are three different UPS topologies offering different protection levels against all types of mains disruption and variation.

#### VFD technology

"Voltage and Frequency Dependent" in compliance with IEC 62040-3, also referred to as offline, protects against many problems in your network. Under normal conditions it conducts the input current to its outlet. When the power supply fails it switches over to a built in battery to compensate for any variations in the mains supply.

#### **Benefits**

- Smallest size
- Highest efficiency
- Lowest operating costs

#### VI technology

"Voltage Independent" in compliance with IEC 62040-3, also known as line interactive, protects against the most common power problems experienced in a network. Here the UPS also monitors the voltage level and balances under and over voltages. The VI technology offers a good compromise between reasonable security and moderate operating costs.

#### **Benefits**

- Extremely wide input voltage window
- Rugged design
- High efficiency
- Low operating costs

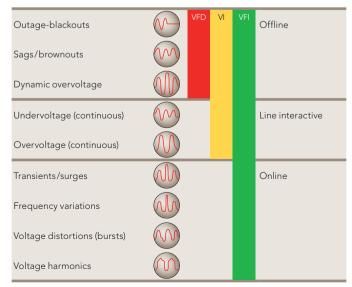
#### VFI technology

"Voltage and Frequency Independent" in compliance with IEC 62040-3, as well as online or double conversion offers superior protection against problems in the power supply. Here, the input voltage is fed to a rectifier, with output being supplied by an inverter. Under normal operating conditions, the inverter receives its supply directly from the rectifier, when the power supply fails it is supplied directly from the batteries. Consumers have no direct connection to mains AC power supply; the UPS protects them from all power grid problems.

In critical situations and with sensitive equipment, protection by VFI technology is highly reccomended.

#### **Benefits**

- Sinusoidal input current and output voltage
- No switching times, therefore no gaps in coverage
- Frequency converter operation possible
- Additional internal redundancy switch over
- Optimum protection against power disturbances



Optimum protection for every application



#### PROTECT HOME







## Uninterruptible security for PCs and multimedia

Protect yourself with an uninterruptible power supply against data loss. With an output of 600 VA, Protect Home protects. It measures and protects against the consequences of power outages, voltage fluctuations and dangerous power spikes.

#### Appropriate protection

Protect Home is especially designed for domestic multimedia applications. It provides complete surge protection for telephone, fax and modem.

Consumers are connected directly to protected sockets directly through the UPS.

Protect Home has all of the features that current technology can provide to protect your valuable equipment from short circuit and power overload.

#### Easy to use

The clear "one board" design and LED indicators let you know about the most important operating conditions. This ease of use is complemented by an audible alarm.

#### Easy to control

Protect Home can be connected quickly and easily with a PC or Mac via the USB or RS232 interfaces.

Through the included AEG shutdown software "CompuWatch", the unit allows you to control the most important operations as well as providing automatic shutdown during longer power outages.

#### Main characteristics

- Rugged UPS technology for power outages, voltage fluctuations and spikes
- USB and RS232 interface for control and management for PC and Mac

- Fully fledged "CompuWatch" "plug&play" software
- Data line protection (telephone, fax and modem)
- User friendly battery design (access to the battery compartment on the underside of the equipment)
- Individual operation, wall mountable
- 1 output for connecting consumers with high power requirements such as laser printers

Best features: Comprehensive protection for telephone, fax or modem, USB and serial port for communication with your PC or Mac.



Classification VFD SY 322 acc. to IEC 62040-3	Protect Home		
Power type rating	600 VA		
	300 W		
Part number	600 001 1844 (UK) 600 001 2013 (FR)		
UPS INPUT	000 001 2013 (FK)		
	230 VAC		
Input voltage	+6 % / -10 %		
Voltage range without battery supply			
Frequency	50 Hz / 60 Hz ±5 Hz 3 A		
Current consumption UPS OUTPUT	3 A		
	220.14.0		
Rated output voltage	230 VAC		
Rated output voltage in battery mode	±10 %		
Frequency in battery mode	50 Hz / 60 Hz ±1 Hz		
Output current	2.6 A		
Transfer time at mains outage	2 – 6 ms (typical)		
Voltage waveform	Modified sine wave		
Overload/short circuit protection	Yes		
BATTERY			
Туре	Sealed, maintenance free (proprietary brand)		
Rated voltage (linked)	12 VDC		
Autonomy time for 1 PC with 17" TFT	~ 10 min.		
Overload/deep discharge protection	Yes		
Recharge time (to 90 % of rated capacity)	8 h		
COMMUNICATION			
Interfaces	USB and RS232 for status and measurement levels		
Shutdown software (on CD)	Included for all mainstream operating systems (e.g. Windows, Linux, Mac)		
Failure indicators (acoustic/visual)	Mains failure, overload, battery low, fault		
GENERAL DATA			
Audible noise (1 m distance)	<40 dB(A) (fanless)		
Operating temperature range	0°-40°C		
Humidity	20 – 90 %		
Operation altitude	Up to 1000 m at nominal load		
EMC conformity	EN 62040-2 Class C2, EN 61000-3-2, EN 61000-3-3		
Product safety	EN 62040-1		
Data line protection	RJ11 (telephone, fax, modem)		
Outputs	4 shock proof sockets (4 x surge protection, 3 x UPS protection)		
Equipment color	Blackline, high gloss finish		
Dimensions approx. W x H x D (mm)	137 x 96 x 310		
Weight approx.	3.5 kg		
Shipment	Mains input cord, management software "CompuWatch" (CD), USB and RS232 communication cable, operating instructions		
Conformity	CE		

#### PROTECT ALPHA





## Uninterruptible security for applications in the SoHo sector

Protect yourself using an uninterruptible power supply for optimal protection against loss of data wherever you need it. Available in the 450 VA to 1200 VA power range the series stands for solid, yet affordable, protection for numerous applications in the small and home office environment.

Protect alpha uses robust line interactive technology and therefore guarantees a stable power supply to the connected loads over a wide power input voltage range and without strain on the internal battery system.

#### Flexibility in our lineup

The fanless design combined with compact dimensions and a low weight are capable of accommodating even the most difficult conditions.

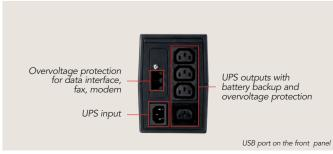
#### Easy to use

All models are characteristically easy to use and are equipped with an audible alarm and automatic grid frequency detection (50/60 Hz). An LED display on the front panel provides information about the current operating status.

Immediate operational readiness with the supplied cable set contributes to the ease of use.

All functions are microprocessor controlled and monitored; measurement values and messages are always available because Protect A communicates via a USB interface to your PC. Through the included AEG shutdown software "CompuWatch", the unit allows you to control the most important operations as well as providing automatic shutdown during longer power outages.

- Modern VI (line interactive) technology for power outages and dangerous over voltage
- Automatic voltage regulation against voltage fluctuations (AVR)
- Silent operation due to fanless design
- Easy installation with the supplied cables and easy handling
- Sealed, maintenance-free branded lead acid batteries with discharge protection
- USB interface for PC connection
- Data line protection for telephone, fax and modem (RJ11)
- Compact dimensions, low weight





Classification VI SY 322 acc. to IEC 62040-3	alpha 450	alpha 600	alpha 800	alpha 1200	
ype rating	450 VA	600 VA	800 VA	1200 VA	
	240 W	360 W	480 W	600 W	
Part number	600 001 4746	600 001 4747	600 001 4748	600 001 4749	
JPS INPUT					
Nominal connection voltage		220 VAC / 230	VAC / 240 VAC		
oltage range without battery operation		170 – 2	80 VAC		
requency (automatic selection)		50 Hz / 60	Hz ±5 Hz		
JPS OUTPUT					
lated output voltage/AVR technology		220 VAC / 230	VAC / 240 VAC		
Rated output voltage in battery operation		±1	0 %		
requency in battery operation		50 Hz / 60	) Hz ±1 Hz		
Nominal output current (at 230 VAC)	2 A	2.6 A	3.5 A	5.2 A	
Changeover time in the event of mains failure		4 – 8 ms	(typical)		
oltage curve		Modified	sine wave		
Overload protection		Y	es		
ATTERY					
<del>-</del> уре		Sealed, maintenance f	ree (proprietary brand)		
Autonomy time at 120 W	~5 min.	~10 min.	~15 min.	~20 min.	
xhaustive discharge protection/ rotection against excess load		Y	es		
Charging time (to 90 % of rated capacity)		6	h		
OMMUNICATION					
nterfaces	USB (with status messages and measured values)				
ndicator		AC mode, battery mode		mains / battery use failure warning	
Audible alarms		Backup mode, low b	attery, overload, fault		
tatus display		LED o	display		
ENERAL DATA					
nherent noise (1 m distance)		<40	dB(A)		
		Far	less		
perating temperature range		0° –	40°C		
lumidity		0 – 90 % (withou	ıt condensation)		
Operation altitude		Up to 1000 m a	at nominal load		
MC conformity		EN 62040-2 class C2, EN	61000-3-2, EN 61000-3-3		
Product safety		EN 62	2040-1		
Overvoltage protection for data lines		RJ11 (phone	fax, modem)		
Nains input		IEC 32	20 C14		
oad outputs		4 x IEC 320 C13		6 x IEC 320 C13	
lousing color		Blac	kline		
Dimensions approx. W x H x D (mm)	100 x	143 x 278	139 x 1	95 x 365	
Veight approx.	3.7 kg	4.4 kg	5.2 kg	8.6 kg	
	Mains connection, management software "CompuWatch" (CD), 1 device connecting cable, 1 USB cable, operating instructions				
Scope of delivery	1	device connecting cable, 1 U	SB cable, operating instructi	ons	

#### PROTECT A







#### Uninterruptible security for PCs, workstations and telephone systems

The Protect A series protects your data efficiently and cost effectively against the consequences of power outages, voltage fluctuations and power surges.

Thanks to the increased range of services it is suitable for consumers with increased input current requirements. The attractive modern design is characterized by the high technical standards that are in place.

Protect A proves itself in critical situations with its high availability thanks to modern line-interactive (VI) technology, robust network overload and surge protection, as well as a very wide power input voltage range.

#### Easy to use

The reliable "one-board design" and the clear LCD display (A. 1000 / A. 1400) on the front clearly informs you about the most important operating conditions. All models benefit from ease of use, an audible alarm and automatic frequency detection (50/60 Hz). Immediate use with the supplied cable set contributes to the ease of use.

#### Simple to control

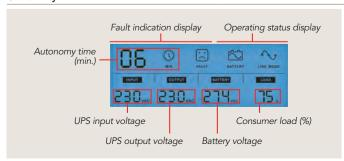
All functions are microprocessor controlled and are constantly monitored as measured values and messages are available at all times because Protect A communicates via RS232 or USB interface to the PC or Mac. The included special AEG "CompuWatch" shutdown software enables the most important operating systems to automatically shut down during longer power failure.

- Modern VI (line-interactive) technology for power outages and dangerous over voltage
- Automatic voltage against voltage fluctuations (AVR)
- Double mains filter against voltage spikes
- Easy installation with the supplied cables and easy handling
- Sealed, maintenance-free branded lead acid batteries with discharge protection
- USB and RS232 interface for monitoring and control of PC or Mac
- Data Line Protection
- Connectors (n) for the direct supply of consumers with high power requirements, e.g. laser printer





Classification VI SY 322 acc. to IEC 62040-3	A. 500	A. 700	A. 1000	A. 1400	
Power type rating	500 VA	700 VA	1000 VA	1400 VA	
3	300 W	420 W	600 W	840 W	
Part number	600 000 6435	600 000 6436	600 000 6437	600 000 6438	
UPS INPUT					
Input voltage		220 VAC / 2	30 VAC / 240 VAC		
Voltage range without battery mode			- 280 VAC		
Frequency (automatic selection)		50 Hz /	′ 60 Hz ±5 Hz		
UPS OUTPUT					
Rated output voltage/AVR technology		220 VAC / 2	30 VAC / 240 VAC		
Rated output in battery mode		230 \	VAC ±10 %		
Frequency in battery mode		50 Hz /	′ 60 Hz ±1 Hz		
Nominal output current (at 230 VAC)	2.2 A	3 A	4.3 A	6.1 A	
Transfer time at mains outage		2-6	ms (typical)		
Voltage waveform			nated sinusoidal		
Overload protection		11.	Yes		
BATTERY					
Туре		Sealed, maintenanc	e free (proprietary brand)		
Autonomy time (intermediate circuit)	12'	VDC		VDC	
Autonomy time for 1 PC with 17" TFT	~10 min.	~15 min.	~25 min.	~30 min.	
Overload/deep discharge protection			Yes		
Charging time (to 90 % of rated capacity)	8 h				
COMMUNICATION					
Interfaces	l	JSB and RS232 (with status	messages and measured value	es)	
Shutdown software (on CD)	Included i	n delivery for all major ope	erating systems (e.g. Windows,	Linux, Mac)	
Alarm messages (acoustic/visual)	Ma	ins failure, overload, batter	ry discharged, replace battery,	fault	
	LED [	Display	LCD display for input efficiency [%] / au	and output voltage [V] / utonomy time [min.]	
GENERAL DATA					
Audible noise (1 m distance)	<40	dB(A)	<45 dB(A) (AC-or	operation <40 dB(A))	
	Far	nless	Speed co	ntrolled fan	
Operating temperature range		O°	°-40°C		
Humidity		0 – 90 % (with	nout condensation)		
Operation altitude		Up to 1000 i	m at nominal load		
EMC conformity		EN 62040-2 Class C2,	EN 61000-3-2, EN 61000-3-3		
Product safety		EN	62040-1		
Data line protection	RJ11 (telephor	ne, fax, modem)	RJ11 / RJ45 (add. network)	, Ethernet 10 and 100 Mbit/s	
Mains input		IEC	C 320 C14		
Outputs	3 + 1 x IE	C 320 C13	4 + 2 × IE	EC 320 C13	
Equipment color		Blackline with silv	ver colored front cover		
Dimensions approx. W x H x D (mm)	100 x 1	40 x 330	145 x 2	205 × 405	
Weight approx.	6 kg	6.5 kg	9.5 kg	10 kg	
Shipment	Mains input cord, 2 device o	connecting cables, manage SB and RS232 communica	ement software "CompuWatch tion cable, operating instruction	n" (CD) incl. 1 network license	
Conformity			CE		



#### PROTECT B. PRO







## Efficient and innovative UPS solutions for servers and networks

With its high power factor of 0.9lag, Protect B. PRO is one of the most efficient systems with VI protection technology.

Many ways of communication are possible, thanks to parallel operation of the RS232 or USB interfaces and the extension slot.

Also, the adaptation of the UPS to the requirements of modern IT environments is reflected by the design. The UPS can be configured directly with the control panel. Batteries can be easily replaced by means of the innovative flap mechanism at the front.


By means of the included accessories and the rotary screen, the UPS can be operated in the rack as well as in the tower mode.

- Modern VI (line interactive) protection technology with sinus-shaped output voltage
- Low operating costs through high efficiency, power factor 0.9lag
- Compact shape, flexible use through combined design tower/rack, rotary screen
- Surge protection (RJ11/RJ45) for telephone, fax, modem and network
- Configuration directly on the LCD

- Full display of the essential parameters on the screen, e.g. the remaining runtime in minutes
- Intelligent monitoring system with USB and RS232 interface; parallel operation of USB/RS232 and extension slot is possible
- Additional battery packs available for B.1000 PRO, B.1800 PRO and B.3000 PRO models for ease of scaling of autonomy times




Easy battery replacement through front flap



Included pedestals



Protect B. PRO - LCD control panel



Protect B. 1000 PRO - rear view



Rotary screen

Classification VI SS 2	211 acc. to IEC 62040-3	B. 750 PRO	B. 1000 PRO	B. 1400 PRO	B. 1800 PRO	B. 2300 PRO	B. 3000 PRO
Power type rating		750 VA	1000 VA	1400 VA	1800 VA	2300 VA	3000 VA
31		675 W	900 W	1260 W	1620 W	2070 W	2700 W
art number		600 000 8422	600 001 3872	600 000 8426	600 001 3873	600 000 8431	600 001 3875
Part number (batter	v pack)		600 001 3876		600 001 3874		600 001 3877
JPS INPUT	, , ,						
nput voltage				220 VAC / 230	VAC / 240 VAC	1	
oltage range witho	ut battery mode				0%		
requency (auto sele	<del>-</del>				) Hz ±5 Hz		
<u> </u>	n at nominal load (max.)	4 A	5.4 A	7.5 A	9.7 A	12.4 A	16.1 A
JPS OUTPUT	at normal road (maza)	.,,	0.171	7.071	7,7,7	12.171	10.171
Rated output voltage	e/AVR technology		208 VAC. / 220 VAC	C / 230 VAC (defaul	t) / 240 VAC +10 % (	(+3 % free running)	
requency in battery			200 17 107 220 17 1	-	) Hz ±1 Hz	(== 70 H = 0 T a H H H H H H H H H H H H H H H H H H	
Output current (at 2	·	3.2 A	4.3 A	6.1 A	7.8 A	10 A	13 A
Fransfer time at mair	· · · · · · · · · · · · · · · · · · ·	5.2 /	4.5 /4		cal), 8 ms max.	10 /4	13 /
oltage waveform	iis outage				soidal		
Overload response (	VI operation)		~120 °/	for 5 min. / 120 – 15		% for 1 c	
Overload response (				min. / 110 – 150 %			
BATTERY	battery operation)		<110 % 101 1	min. / 110 – 130 / <sub>0</sub>	101 10 \$7 130 - 200	/6 IOI 300 IIIS	
			Cll	:			
Гуре			Sealed, ma	intenance free (pro	-	t swappable	
ntegrated		24	N/DC		es	70.1	/D.C
Rated voltage		24	VDC		/DC		VDC
Battery managemen	t 			pensated with over omatic battery test;			
Autonomy time in mi full/half-load, cos φ		5.5/15	5.5/15	7/19	7/20	6/20	6/15
Ditto UPS incl. batter	y expansion unit		19.5 / 48		23 / 63		21 / 48
Charging time (to 90	ī	8 h					
COMMUNICATION							
Jser interface			LCD disp	lay with digital indi	cation of relevant U	JPS values	
nterface (dual monit	toring)	RS232 and U	JSB (with status noti		nta), additional com	munication slot in	parallel mode
Shutdown software (	(on CD)			enses for all commo			
Failure indicators (ac	coustic/visual)		3 LED indicator (mains failure, o	rs show UPS status, verload, battery dis	detailed indication scharge, battery rep	via LCD display place, fan failure)	
GENERAL DATA				,			
Efficiency (in ECO m	ode)			>9	7 %		
Efficiency (at whole				>9	0 %		
Audible noise (1 m d			≤45	dB(A)		≤55	dB(A)
Ditto in ECO mode a	· · · · · · · · · · · · · · · · · · ·			dB(A)			dB(A)
Operating temperat	ure range			0° -	40°C		. ,
Humidity	· · · · <b>J</b> ·				ut condensation)		
Operation altitude					at nominal load		
EMC conformity			FN 62	2040-2 Class C2, EN		00-3-3	
Product safety			2.402		2040-1		
Data line protection			R.111 (telephon	e, fax, modem) / RJ		it/s / 100 Mhit/e\	
Mains input				20 C14	\		20 C20
Number of outputs/				/4			/3
controllable via conn				320 C13		6 x IEC 320 C13	
Equipment color				Black metal ca	ise / silver front		
Dimensions approx.	W x H x D (mm)	482.6 (19") x	88 (2 U) x 420	482.6 (19") x	88 (2 U) x 520	482.6 (19") x	88 (2 U) x 640
Weight approx.	UPS incl. battery system	14.5 kg	15 kg	24 kg	25 kg	29 kg	29.5 kg
	Battery expansion unit		16 kg		26.5 kg		39 kg
Shipment			Mains in e (16 A) for Protect B Inagement software	"CompuWatch" (C	tect B. 3000 PRO, 2	2 x mounting brack	
					`F		

CE

Conformity

#### PROTECT C





#### Uninterruptible security for applications in the SMB sector

Real VFI / double conversion online technology suitable for safe supply application-critical consumers in the IT environment such as workstations, servers, storage systems, as well as in the area of sensitive switching and control systems.

The new Protect C models in the performance levels in 1000, 2000 and 3000 VA range represent consistent further development of the well-proven and highly reliable series.

With the lag increased to 0.8, the power factor was taken into account for the demand for higher performance active consumers. The ECO and frequency inverter for operation mode highlights the requirements for a modern versatile UPS.

#### Optimal control and information

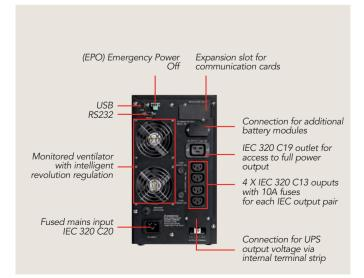
"Dual-monitoring" enabled interfaces extend communication opportunities. The universally usable communication slot also allows for the integration of SNMP network interface cards that allow for monitoring and management options, particularly multi-server shutdown. The AÉG "CompuWatch" shutdown software is always included.

The multilingual graphical LCD display provides all the important operating states and values that can be stored and retrieved in addition to realtime data storage in plain text.

- VFI topology (online / double conversion) protection against all mains network problems
- Extremely wide input voltage window of 110 VAC to 300 VAC without stress on the internal battery system and with a stable output voltage
- ECO and frequency operating voltage possible
- Expansion slot for SNMP, potential free contacts, remote display
- Graphic LCD display with interactive multilingual user interface
- Configuration options (password protected) via the operator terminal
- Internal hardware data logger with plain text display and date / time stamp
- Emergency power off on terminal block (potential-free)

Display of current UPS mode						
Display of UPS input	Display of UPS input					
Indicator UPS mode	Indicator					
	8 v 3 OHz 80	Output 230 v 50Hz 1276 H				
Protect C = I CD & a	contro	l panel				

Protect C – LCD & control panel



PROTECT C Autonomy time (full/half load) (min.)  $(\cos \varphi = 0.7 \log)$ 3000 VA 1000 VA 2000 VA 6/21 10/30 5/16 Default autonomy time 1 additional battery module 38/97 55/130 30/85 76/170 106/237 60/149 2 additional battery module

Classification VFI SS 111* acc. to IEC 62040-3	C. 1000	C. 2000	C. 3000
Ower type rating	1000 VA 800 W	2000 VA 1600 W	3000 VA 2400 W
Part number			
JPS including integrated battery system)	600 001 6103	600 001 6104	600 001 6105
art number (additional battery pack)	600 001 6106	600 00	01 6107
PS INPUT			
nput voltage		220 VAC / 230 VAC / 240 VAC	
oltage range without battery mode oad dependent)		110 – 300 VAC	
requency (auto selection)		50 Hz / 60 Hz ±10 Hz	
flains current (system reaction)		λ ≥0.99 (THDi <5%)	
Gurrent consumption at nominal load (max.) at 230 VAC incl. max. battery charging current)	4.6 A	8.5 A	12.5 A
JPS OUTPUT			
Rated output voltage (adjustable)	200 VAC / 208 V	AC / 220 VAC / 230 VAC (default setting	g) / 240 VAC ±2 %
requency in battery / frequency converter mode		50 Hz / 60 Hz ±0.2 Hz	
Iominal output current (at 230 VAC)	4.3 A	8.7 A	13 A
ransfer time at mains outage		0 ms (without interruption)	
oltage waveform		Sinusoidal, distortion <3 %	
Overload response double conversion & battery mode)		/ 110 % up to <125 % for 30s / 125 % up ent, transfer to bypass mode (if bypass	
Crest factor		3:1	
hort circuit response		Short circuit proof (3 x I <sub>N</sub> for 100 ms)	
SATTERY			
ype	Sealed, r	maintenance-free (proprietary brand),	integrated
ated voltage (linked)	36 VDC	96\	/DC
attery management		lischarge protection / Protection again tomatic battery test (daily, weekly, mor	
Charging time (to 90 % rated capacity)		5 h	
COMMUNICATION			
nterfaces (dual monitoring)	RS232, USB, con	nmunication slot (can be used parallel input contact for emergency power of	
hutdown software (on CD)	5 network licen	ses for all common OS (e.g. Windows,	Linux, Mac, Unix)
Jser interface / failure indication acoustic/visual)	(alarms: at mains failu	raffic light display, detailed indication ire, overload, battery charging, battery r – with clear text display incl. Date and	replacement, fan fault
GENERAL DATA			J.
Efficiency (ECO mode)	>93 %	>9	4 %
fficiency at nominal load (double conversion mode)	>87%		8 %
audible noise (1 m distance)	≤44 dB(A)		dB(A)
		telligent fan speed control and fan mo	
emperature range		0 – 45 %	
lumidity		0 – 95 % (no condensation)	
Operation altitude		Up to 1000 m at nominal load	
MC conformity	EN 6.	2040-2 Class C1, EN 61000-3-2, EN 610	00-3-3
Product safety		EN 62040-1	
Aains input	IEC 3	320 C14	IEC 320 C20
lumber of outputs	4 x IEC 320 C13	6 x IEC 320 C13	4 x IEC 320 C13
			1 x IEC 320 C19 + terminal
quipment color		Blackline with silver colored front cover	
Dimensions approx. W x H x D (mm) UPS	145 x 220 x 400		45 x 460
Dimensions approx. W x H x D (mm) battery		(additional battery pack same dimens	
Veight approx. UPS	13 kg	7.	kg
	19 kg		kg
		JZ	9
Weight approx. battery Shipment	Mains input cord, 2 de	vice cords, communication cable (USB n" (CD), incl. 5 network licences, opera	), management software

### PROTECT C. 6000/10000







#### High-performance UPS system for IT applications

Thanks to genuine VFI technology (online/double conversion), Protect C is suitable for all critical business applications.

The proven VFI topology of Protect C protects against all network problems as a matter of principle. A sinus-shaped power feed is achieved under all load conditions at the input. Highly integrated switches and a robust IGBT module reduce the number of electrical connections and components and therefore provide for increased reliability. A Static Bypass Switch (SBS) and/or an automated bypass ensure additional safety in case of overload.

#### Maximum control

The bar displays for UPS load and battery capacity, as well as the clear pictogram of the system components provide information on the essential operating conditions.

Data is transmitted through an RS232 interface. With an optional SNMP (PRO) adapter, remote monitoring via a web browser and multi-server shutdown are possible.

The special AEG shutdown software "CompuWatch" is of course included.

#### Switchable in parallel

Protect C. 6000 and C. 10000 offer the possibility of parallel operation. Both active redundancy and higher availability are achieved with higher power requirements being taken into account.

Also, the combination of power increase and active redundancy is possible, as up to 3 devices can be switched in parallel.

Protect C meets the highest security and availability requirements and allows for an economical implementation.

- VFI topology (online/double conversion) protects against all network problems
- Micro processor control/ digital signal processors for maximum availability
- Sinus-shaped power feed (high-frequency pulse width modulation with IGBTs)
- n+x technology for redundancy and performance increase
- Extension slot for SNMP, potential-free contacts, remote panel
- Also available as an S-version with reinforced charging rectifier
- Space saving design with integrated battery system
- Integrated fault operation security for manual bypass switch

PROTECT C	Autonomy time (full/half-load) (min.)			
	6000 VA	10000 VA		
Default autonomy time	8/26	5/16		
1 additional battery module	26/67	16/42		
2 additional battery modules	47/112	27/60		
3 additional battery modules	67/157	42/97		
4 additional battery modules	94/203 53/118			

Autonomy time – battery units resemble UPS



Protect C. 10000 - rear view

Classification VFI SS 111 acc. to IEC 62040-3	C. 6000	C. 10000				
Power type rating	6000 VA	10000 VA				
<i></i>	4200 W	7000 W				
	Parallel connection	Parallel connection				
Part number UPS including integrated battery system)	600 000 5877	600 000 5878				
Part number (battery pack)	600 000 5879	600 000 5880				
Part number (UPS S–version)	600 000 4340	600 000 4341				
JPS INPUT						
nput voltage	220 VAC /	230 VAC / 240 VAC				
/oltage range without battery mode	176 – 276 VAC					
requency (auto selection)	50 Hz	z / 60 Hz ±4 Hz				
Mains current (system reaction)		λ ≥0.98				
Current consumption at nominal load (max.)	31 A	50 A				
JPS OUTPUT						
Rated output voltage (adjustable)	220 VAC / 230 VA	C (default) / 240 VAC ±1 %				
requency in battery mode		/ 60 Hz ±0.1 %				
Output current (at 230 VAC)	26 A	43.4 A				
ransfer time at mains outage		hout interruption)				
Oltage waveform		distortion THD <4 %				
Overload response (online operation)	<u> </u>	0 min. / 130 % for 1 s				
	Subsequent, transfer to bypass mode					
Crest factor	3:1					
hort circuit response	Short circuit proof (3 x I <sub>N</sub> for 140 ms)					
BATTERY						
Гуре	Sealed, maintenance fre	e, integrated (proprietary brand)				
Rated voltage (linked)	240 VDC					
Overload/deep discharge protection		Yes				
Charging time (to 90 % rated capacity)		7 h				
COMMUNICATION						
nterfaces	RS232 (with status display and data), commu	unications slot for SNMP, potential free relay contact				
Shutdown software (on CD)	5 network licenses for all cor	mmon OS (e.g. Windows, Linux, Mac)				
ailure indicators (acoustic/visual)	LED display for UPS summary / Indicators for mains failure, overload,	battery capacity display, status display battery charging, battery replacement, failure				
GENERAL DATA						
Efficiency AC – AC (at nominal load)		≥90 %				
Audible noise (1 m distance)	· ·	<55 dB(A)				
Operating temperature range	(	0°-40°C				
lumidity	0 – 90 % (wit	thout condensation)				
Operation altitude	Up to 1000	) m at nominal load				
EMC conformity	EN 620	040-2 Class C3				
Product safety	E	N 62040-1				
Mains input	Secureo	d terminal block				
Consumer outputs	Secureo	d terminal block				
Equipment color	Blackline with s	ilver colored front cover				
Dimensions approx. W x H x D (mm) UPS	260	) x 720 x 570				
Dimensions approx. W x H x D (mm) battery		ittery pack same dimensions as UPS)				
Weight approx. UPS	90 kg	93 kg				
Weight approx. battery	65 kg	68 kg				
Shipment	Parallel connection cable, mana	agement software "CompuWatch" (CD), able, operating instructions				
•	COMMUNICATIONS CA	able, operating instructions				

#### PROTECT D







Extension slot

Locking outputs

Easy battery replacement

#### **Efficient** high-performance UPS for rack use

With a high power factor of 0.9lag the Protect D series exceeds the power of conventional UPS systems by 20 %. Efficiency is significantly increased during normal operation as well as in the energy-efficient ECO and ECO+ operating modes.

#### Compact and flexible

The height of the UPS electronics and battery together is only 2 U. With the flap front cover, battery replacement is very easy.

The autonomy times can be increased with additional battery packs; connected battery packs are automatically detected.

All batteries can be replaced during operation (hotswappable). Our advanced battery charging technology allows for short charging times and battery-preserving charging characteristics at the same time.

Many interfaces (RS232/ USB/Slot/EPO) as well as a potential-free contact within the series ensure outstanding communication capacity.

#### Secure and easy to use

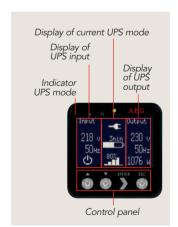
An innovative locking mechanism at the UPS outputs prevents accidental separation of the loads.

The multilingual graphic screen is very easy to read, even from a longer distance, thanks to its large format. Together with three LEDs at the top, it displays the essential operating conditions. The UPS can be directly administered with the control panel.

A real-time event logger ensures careful observation and analysis of events as they occur. In addition, a regular automated battery test can be planned.

- VFI topology (online/double conversion) protects against all network problems
- An increase of the available performance by approx. 20 % through a 0.9lag power factor
- Increased efficiency through the ECO and ECO+ mode

- Advanced battery charging technology for maximum durability of the battery
- Hot-swappable batteries, easy replacement through hinged front
- Additional battery packs for easy scaling of the autonomy times
- Extension slot for communication cards. communication in parallel is possible through the RS232/USB interface and SNMP
- Low height (2 U) including integrated batteries
- Switchable UPS outputs with innovative locking mechanism
- Display of the UPS parameters on a graphic LCD, direct configuration is possible with the control panel
- Freely programmable potential-free contact plus emergency shutdown contact
- May also be used as a frequency converter



Protect D - LCD & control panel

4 x  Network	IEC 320 C13 ou	utputs EPO	Cooling	USB & RS232 communication ports
2 x 2 switcha IEC 320 C13		Potential-free contact		on slot for nication cards

4 x IEC 320 C1	3 outputs	EPO fan	communication	ports
Network input	8 8 8 8 8			
2 x 2 switchable IEC 320 C13 outputs	Potential-f contact		xtension slot for ommunication cards	
Protect D. 2000 – rear view				

PROTECT D	Auton	omy time (fu	ull/half-load	) (min.)
(cos φ = 0.7lag)	1000 VA	1500 VA	2000 VA	3000 VA
Default autonomy time	9/24	8/18	10/21	6/14
1 additional battery module	35/71	31/65	37/77	24/51
2 additional battery modules	63/130	56/119	67/141	44/92
3 additional battery modules	94/194	83/178	99/210	64/137
4 additional battery modules	126/261	112/240	134/283	87/185

Classification VFI SS 111* acc. to IEC 62040-3	D. 1000	D. 1500	D. 2000	D. 3000	
Power type rating	1000 VA	1500 VA	2000 VA	3000 VA	
	900 W	1350 W	1800 W	2700 W	
Part number UPS including integrated battery system)	600 000 8434	600 000 8436	600 000 8437	600 000 8438	
Part number (additional battery pack)	600 000 8441	600 000 8442	600 00	0 8443	
JPS INPUT					
nput voltage		220 VAC / 230	VAC / 240 VAC		
/oltage range without battery mode load dependent)	120 – 276 VAC 140 – 276 VAC				
requency (auto selection)		50 Hz / 60	) Hz ± 5 Hz		
Mains current (system reaction)		λ ≥0.99 (7	THDi ≤8 %)		
Current consumption at nominal load (max.)	4.8 A	7.2 A	9.6 A	13.7 A	
JPS OUTPUT					
Rated output voltage (adjustable)	200	0 VAC / 208 VAC / 220 VAC /	230 VAC (default) / 240 VAC ±	2%	
requency in battery-/ requency converter mode		50 Hz / 60	Hz ±0.25 Hz		
Output current (at 230 VAC)	4.3 A	6.5 A	8.7 A	13 A	
ransfer time at mains outage		0 ms (withou	t interruption)		
/oltage waveform		Sinusoidal, dist	ortion THD <3 %		
Overload response (double conversion mode)		<130 % for 5 min. /	130 % – 150 % for 15 s		
Overload response (battery mode)		<130 % for 12 s / 1	30 % – 150 % for 2 s		
Crest factor		3	: 1		
Short circuit response		Short circuit proc	of (4 x I <sub>N</sub> for 100 ms)		
BATTERY					
Гуре	Sealed,	maintenance free (proprieta	ry brand), integrated, hot swa	ppable	
Rated voltage (linked)	36 VDC	48 VDC	72 V	DC	
Battery management		Temperature compensate	d with discharge protection,		
	auto				
21			mable) and battery pack detec	ction	
			mable) and battery pack detec	ction	
COMMUNICATION		3	B h		
COMMUNICATION	RS232,	USB, communication slot (ca		/ USB),	
COMMUNICATION Interfaces (dual monitoring)	RS232, input con	USB, communication slot (ca tact for emergency shutdow	h h n be used parallel with RS232	/ USB), e contact	
Charging time (to 90 % rated capacity)  COMMUNICATION  Interfaces (dual monitoring)  Shutdown software (on CD)  Failure indicators (acoustic/visual)	RS232, input con 5 network 3 LE (alarms: at m	USB, communication slot (catact for emergency shutdow licenses for all common OS (D's with traffic light display, catains failure, overload, batter	h n be used parallel with RS232 n, programmable potential fre	/ USB), se contact x, Sun etc.) splay ent, fan fault,	
COMMUNICATION Interfaces (dual monitoring) Shutdown software (on CD) Failure indicators (acoustic/visual)	RS232, input con 5 network 3 LE (alarms: at m	USB, communication slot (catact for emergency shutdow licenses for all common OS (D's with traffic light display, catains failure, overload, batter	sh he used parallel with RS232 n, programmable potential fre e.g. Windows, Linux, Mac, Uni detailed indication via LCD dis y charging, battery replaceme	/ USB), se contact x, Sun etc.) splay ent, fan fault,	
COMMUNICATION Interfaces (dual monitoring) Shutdown software (on CD) Failure indicators (acoustic/visual) GENERAL DATA	RS232, input con 5 network 3 LE (alarms: at m da	USB, communication slot (catact for emergency shutdow licenses for all common OS (D's with traffic light display, catains failure, overload, batter	sh he used parallel with RS232 n, programmable potential fre e.g. Windows, Linux, Mac, Uni detailed indication via LCD dis y charging, battery replaceme	/ USB), ee contact x, Sun etc.) splay ent, fan fault, ry)	
communication Interfaces (dual monitoring) Shutdown software (on CD) Failure indicators (acoustic/visual)  GENERAL DATA Efficiency (ECO+ mode) Efficiency at nominal load	RS232, input con 5 network 3 LE (alarms: at m da	USB, communication slot (catact for emergency shutdow licenses for all common OS (in D's with traffic light display, calins failure, overload, batter it a logger – with clear text di	in be used parallel with RS232 n, programmable potential fre e.g. Windows, Linux, Mac, Uni detailed indication via LCD dis y charging, battery replaceme splay incl. date and time histo	/ USB), ee contact x, Sun etc.) splay ent, fan fault, ry)	
communication Interfaces (dual monitoring) Shutdown software (on CD) Failure indicators (acoustic/visual)  GENERAL DATA Efficiency (ECO+ mode) Efficiency at nominal load double conversion mode)	RS232, input con 5 network 3 LE (alarms: at m da	USB, communication slot (catact for emergency shutdow licenses for all common OS (incenses for all common OS (incenses for all common OS (incenses for all common of the c	in be used parallel with RS232 n, programmable potential free.g. Windows, Linux, Mac, Unidetailed indication via LCD disy charging, battery replacemes splay incl. date and time histo	/ USB), ee contact x, Sun etc.) splay ent, fan fault, ry)  8 % ≥90 %	
COMMUNICATION Interfaces (dual monitoring) Shutdown software (on CD) Failure indicators (acoustic/visual)  GENERAL DATA Efficiency (ECO+ mode) Efficiency at nominal load double conversion mode) Audible noise (1 m distance)	RS232, input con 5 network 3 LE (alarms: at m da >9 ≥88 %	USB, communication slot (catact for emergency shutdow licenses for all common OS (in D's with traffic light display, canns failure, overload, batter it a logger – with clear text display in the communication of the comm	in be used parallel with RS232 n, programmable potential fre e.g. Windows, Linux, Mac, Uni detailed indication via LCD dis y charging, battery replaceme splay incl. date and time histo	/ USB), ee contact x, Sun etc.) splay ent, fan fault, ry)  8 % ≥90 %	
communication interfaces (dual monitoring) shutdown software (on CD) failure indicators (acoustic/visual)  GENERAL DATA  Efficiency (ECO+ mode) Efficiency at nominal load double conversion mode) Audible noise (1 m distance) Operating temperature range	RS232, input con 5 network 3 LE (alarms: at m da >9 ≥88 %	USB, communication slot (catact for emergency shutdow licenses for all common OS (in D's with traffic light display, vains failure, overload, batter it a logger – with clear text display = with clear	in be used parallel with RS232 n, programmable potential free.g. Windows, Linux, Mac, Unidetailed indication via LCD disy charging, battery replacemes splay incl. date and time histo	/ USB), ee contact x, Sun etc.) splay ent, fan fault, ry)  8 % ≥90 %	
communication interfaces (dual monitoring) shutdown software (on CD) failure indicators (acoustic/visual)  GENERAL DATA Efficiency (ECO+ mode) Efficiency at nominal load double conversion mode) Audible noise (1 m distance) Operating temperature range Humidity	RS232, input con 5 network 3 LE (alarms: at m da >9 ≥88 %	USB, communication slot (catact for emergency shutdow licenses for all common OS (in D's with traffic light display, cains failure, overload, batter that logger – with clear text display – with clear	in be used parallel with RS232 n, programmable potential free.g. Windows, Linux, Mac, Unidetailed indication via LCD disy charging, battery replacemes splay incl. date and time histo  >98  >89 %  <52 c	/ USB), ee contact x, Sun etc.) splay ent, fan fault, ry)  8 % ≥90 %	
COMMUNICATION Interfaces (dual monitoring) Shutdown software (on CD) Failure indicators (acoustic/visual)  GENERAL DATA Efficiency (ECO+ mode) Efficiency at nominal load double conversion mode) Audible noise (1 m distance) Deprating temperature range Humidity Operation altitude	RS232, input con 5 network 3 LE (alarms: at m da >9 ≥88 %	USB, communication slot (catact for emergency shutdow licenses for all common OS (D's with traffic light display, cains failure, overload, batter ita logger – with clear text di 5%  >88 %  < 45 dB(A)  0°- 0-95 % (without the communication of the communication o	in be used parallel with RS232 n, programmable potential free.g. Windows, Linux, Mac, Unidetailed indication via LCD disy charging, battery replacemes splay incl. date and time histo  >98  >89 %  <52 c 40°C ut condensation)	/ USB), ee contact x, Sun etc.) splay ent, fan fault, ry)  ≥90 %	
COMMUNICATION Interfaces (dual monitoring) Shutdown software (on CD) Failure indicators (acoustic/visual)  GENERAL DATA Efficiency (ECO+ mode) Efficiency at nominal load double conversion mode) Audible noise (1 m distance) Deparating temperature range Humidity Deparation altitude EMC conformity	RS232, input con 5 network 3 LE (alarms: at m da >9 ≥88 %	USB, communication slot (catact for emergency shutdow licenses for all common OS (D's with traffic light display, cains failure, overload, batter ital logger – with clear text display of the second	in be used parallel with RS232 n, programmable potential free.g. Windows, Linux, Mac, Unidetailed indication via LCD disy charging, battery replacemes splay incl. date and time histo  >98  >89 %  <52 c  40°C  ut condensation) at nominal load	/ USB), ee contact x, Sun etc.) splay ent, fan fault, ry)  8 % ≥90 %	
COMMUNICATION Interfaces (dual monitoring) Shutdown software (on CD) Failure indicators (acoustic/visual)  GENERAL DATA Efficiency (ECO+ mode) Efficiency at nominal load double conversion mode) Audible noise (1 m distance) Deprating temperature range Humidity Depration altitude EMC conformity Product safety	RS232, input con 5 network 3 LE (alarms: at m da >9 ≥88 %	USB, communication slot (catact for emergency shutdow licenses for all common OS (D's with traffic light display, cains failure, overload, batter ital logger – with clear text display of the second	in be used parallel with RS232 n, programmable potential free.g. Windows, Linux, Mac, Unidetailed indication via LCD disy charging, battery replacemes splay incl. date and time histo  >98  >89 %  <52 c  40°C  ut condensation) at nominal load  161000-3-2, EN 61000-3-3	/ USB), ee contact x, Sun etc.) splay ent, fan fault, ry)  8 % ≥90 %	
COMMUNICATION Interfaces (dual monitoring) Shutdown software (on CD) Failure indicators (acoustic/visual)  GENERAL DATA Efficiency (ECO+ mode) Efficiency at nominal load double conversion mode) Audible noise (1 m distance) Deparating temperature range Humidity Deparation altitude EMC conformity Product safety Mains input Number of outputs (switchable)	RS232, input con 5 network 3 LE (alarms: at m da >9 ≥88 % <44 dB(A)	USB, communication slot (catact for emergency shutdow licenses for all common OS (in D's with traffic light display, calons failure, overload, batter it a logger – with clear text display in the logger – wi	in be used parallel with RS232 n, programmable potential free.g. Windows, Linux, Mac, Unidetailed indication via LCD disy charging, battery replacemes splay incl. date and time histo  >98  >89 %  <52 c  40°C  ut condensation) at nominal load  161000-3-2, EN 61000-3-3	/ USB), see contact x, Sun etc.) splay ent, fan fault, ry)  8 % ≥90 %  BB(A)  IEC 320 C20 6 x IEC 320 C13 (3+)	
communication Interfaces (dual monitoring) Shutdown software (on CD) Failure indicators (acoustic/visual)  GENERAL DATA Efficiency (ECO+ mode) Efficiency at nominal load double conversion mode) Audible noise (1 m distance) Deparating temperature range Humidity Departion altitude EMC conformity Product safety Mains input Number of outputs (switchable) Butomatically locked	RS232, input con 5 network 3 LE (alarms: at m da >9 ≥88 % <44 dB(A)	USB, communication slot (catact for emergency shutdow licenses for all common OS (in D's with traffic light display, calons failure, overload, batter it a logger – with clear text display in the logger – wi	in be used parallel with RS232 n, programmable potential free.g. Windows, Linux, Mac, Unidetailed indication via LCD disy charging, battery replacemes splay incl. date and time histo  >98  >89 %  <52 c 40°C ut condensation) at nominal load 161000-3-2, EN 61000-3-3	/ USB), see contact x, Sun etc.) splay ent, fan fault, ry)  8 % ≥90 %  BB(A)  IEC 320 C20 6 x IEC 320 C13 (3+)	
COMMUNICATION Interfaces (dual monitoring) Shutdown software (on CD) Failure indicators (acoustic/visual)  GENERAL DATA Efficiency (ECO+ mode) Efficiency at nominal load double conversion mode) Audible noise (1 m distance) Operating temperature range Humidity Operation altitude EMC conformity Product safety Mains input Number of outputs (switchable) Butomatically locked Housing	RS232, input con 5 network 3 LE (alarms: at m da >9 ≥88 % <44 dB(A)	USB, communication slot (catact for emergency shutdow licenses for all common OS (in D's with traffic light display, calons failure, overload, batter it a logger – with clear text display in the logger – wi	in be used parallel with RS232 n, programmable potential free.g. Windows, Linux, Mac, Unidetailed indication via LCD disy charging, battery replacemes splay incl. date and time histo splay i	/ USB), see contact x, Sun etc.) splay ent, fan fault, ry) 3 % ≥90 %  IB(A)  IEC 320 C20 6 x IEC 320 C13 (3+ + 1 x IEC 320 C19	
COMMUNICATION Interfaces (dual monitoring) Shutdown software (on CD) Failure indicators (acoustic/visual)  GENERAL DATA Efficiency (ECO+ mode) Efficiency at nominal load double conversion mode) Audible noise (1 m distance) Diperating temperature range Humidity Diperation altitude EMC conformity Product safety Mains input Number of outputs (switchable) automatically locked Housing Dimensions approx. W x H x D (mm) UPS	RS232, input con 5 network 3 LE (alarms: at m da >9 ≥88 % <44 dB(A)  6 x IEC 32	USB, communication slot (catact for emergency shutdow licenses for all common OS (in D's with traffic light display, values failure, overload, batter it a logger – with clear text display in the logger – wi	in be used parallel with RS232 n, programmable potential free.g. Windows, Linux, Mac, Unidetailed indication via LCD disy charging, battery replacemes splay incl. date and time histo >98	/ USB), see contact x, Sun etc.) splay ent, fan fault, ry)  3 % ≥90 %  BB(A)  IEC 320 C20 6 x IEC 320 C13 (3+: + 1 x IEC 320 C19	
COMMUNICATION Interfaces (dual monitoring) Shutdown software (on CD) Failure indicators (acoustic/visual)  GENERAL DATA Efficiency (ECO+ mode) Efficiency at nominal load double conversion mode) Audible noise (1 m distance) Operating temperature range Humidity Operation altitude EMC conformity Product safety Mains input Number of outputs (switchable) automatically locked Housing Dimensions approx. W x H x D (mm) UPS Dimensions approx. W x H x D (mm) battery	RS232, input con 5 network 3 LE (alarms: at m da >9 ≥88 % <44 dB(A)  6 x IEC 32	USB, communication slot (catact for emergency shutdow licenses for all common OS (in D's with traffic light display, values failure, overload, batter into logger – with clear text display in the logger – wi	in be used parallel with RS232 n, programmable potential free.g. Windows, Linux, Mac, Unidetailed indication via LCD disy charging, battery replacemes splay incl. date and time histo  >98  >89 %  <52 c  40°C  ut condensation) at nominal load  161000-3-2, EN 61000-3-3  2040-1  8 x IEC 320 C13 (2+2)  with aluminum front  482.6 (19") x 8	/ USB), see contact x, Sun etc.) splay ent, fan fault, ry)  3 % ≥90 %  BB(A)  IEC 320 C20 6 x IEC 320 C13 (3+: + 1 x IEC 320 C19	
Interfaces (dual monitoring)  Shutdown software (on CD)  Failure indicators (acoustic/visual)  GENERAL DATA  Efficiency (ECO+ mode)  Efficiency at nominal load (double conversion mode)  Audible noise (1 m distance)  Operating temperature range  Humidity  Operation altitude  EMC conformity  Product safety  Mains input  Number of outputs (switchable) automatically locked  Housing  Dimensions approx. W x H x D (mm) UPS  Dimensions approx. W x H x D (mm) battery  Weight approx. UPS incl. integrated battery	RS232, input con 5 network 3 LE (alarms: at m da >9 ≥88 % <44 dB(A)  6 × IEC 32  482.6 (19") × 482.6 (19") ×	USB, communication slot (catact for emergency shutdow licenses for all common OS (in Day with traffic light display, cataloguer – with clear text display of the logger – with clear text display of the logge	in be used parallel with RS232 n, programmable potential free.g. Windows, Linux, Mac, Unidetailed indication via LCD disy charging, battery replacemes splay incl. date and time histo  >98  >89 %  >89 %  <52 c  40°C  ut condensation) at nominal load  161000-3-2, EN 61000-3-3  2040-1  8 x IEC 320 C13 (2+2)  e with aluminum front  482.6 (19") x 8  482.6 (19") x 8	/ USB), see contact x, Sun etc.) splay sent, fan fault, ry)  3 % ≥90 %  BIB(A)  IEC 320 C20 6 x IEC 320 C13 (3+: + 1 x IEC 320 C19  38 (2 U) x 600  88 (2 U) x 600	
COMMUNICATION Interfaces (dual monitoring) Shutdown software (on CD)	RS232, input con 5 network 3 LE (alarms: at m da >9 ≥88 % <44 dB(A)  6 x IEC 32  482.6 (19") x 482.6 (19") x 16 kg 23 kg  Main commu	USB, communication slot (catact for emergency shutdow licenses for all common OS (in D's with traffic light display, cains failure, overload, batter it a logger – with clear text display in the logger – wit	in be used parallel with RS232 n, programmable potential free.g. Windows, Linux, Mac, Unidetailed indication via LCD disty charging, battery replacemes splay incl. date and time history splay incl. date and time history conditions of the splay incl. date and time history condit	/ USB), per contact x, Sun etc.) play pent, fan fault, ry)  3 % ≥90 %  BB(A)  IEC 320 C20 6 x IEC 320 C13 (3+; + 1 x IEC 320 C19  38 (2 U) x 600 29.5 kg 41 kg  (CD), ck rails,	

## PROTECT D. 6000/10000







### Top performance in rack format

Protect D. 6000 and D. 10000 compliment the range of the successful Protect D series. With Protect D. 10000, a power level of 10 kVA in rack design is available for the first time.

Protect D. 6000 and Protect D. 10000 have the same advantages and characteristics as the smaller models, including the high power factor of 0.9lag.

#### Compact housing dimensions

Thanks to their compact design, the devices can also be used in IT cabinets with a depth of only 800 mm.

Protect D. 6000 including battery, connection unit and manual bypass unit fits within 3 standard height units. The 10 kVA version, with a complete battery system, connection unit and integrated manual maintenance bypass fits within 5 standard height units.

The sophisticated design with removable connection unit and battery systems with plug-in technology make the assembly in the rack and the electrical installation as easy as possible.

The weight is unimportant as the batteries can be mounted at the end of the installation.

#### Flexible and maintenance friendly

The equipment offers separate feed for the rectifiers and bypass, Protect D. 6000 and 10000 can also be operated with only one feed. Both options are provided to deliver highest flexibility and security.

To increase power or to be able to serve the demand for active redundancy, Protect D. 6000 and Protect D. 10000 are prepared for parallel operation.

In order to ease maintenance work, a manual bypass is already integrated into the removable connection unit.

#### Special characteristics

- Suitable for IT cabinets with a depth of 800 mm
- High power density in a compact housing
- Very easy assembly through removable connection unit and batteries with plug-in technology
- Dual or single input
- Prepared for parallel operation
- Integrated manual maintenance bypass (foolproof operation)



Protect D. 10000 – rear view: flexible, removable connection unit with manual bypass and integrated IEC output distribution with automated locking mechanism



Protect D. 6000 with open battery compartment

PROTECT D	Autonomy time (full/half-load) (min.)		
$(\cos \varphi = 0.7 lag)$	6000 VA 10000 VA		
Default autonomy time	5/13 5.5/10.5		
1 additional battery module	15/39	12/25	
2 additional battery modules	26/67 20/41		
3 additional battery modules	38/98	28/59	
4 additional battery modules	51/132	36/78	

Autonomy time – battery units resemble UPS

Classification VFI SS 111 acc. to IEC 62040-3	D. 6000	D. 10000				
Power type rating (Ready for redundant or	6000 VA	10000 VA				
ncreased performance parallel operation)	5400 W	9000 W				
Part number UPS incl. internal battery system)	600 000 8439	600 000 8440				
Part number (additional battery pack)	600 001 1042	600 001 1044				
IPS INPUT						
nput voltage	220 VAC / 230 V	/AC / 240 VAC				
oltage range without battery mode	176 VAC (120 VAC to 50 9	% utilization) – 276 VAC				
oltage range bypass input	184 – 264 VAC					
requency (auto selection)	50 Hz / 60 Hz ±10 %					
Mains current (system reaction)	λ≥0.99 (THDi <5 %)					
Current consumption at nominal load (max.)	29 A	47 A				
JPS OUTPUT						
Rated output voltage (adjustable)	200 VAC / 208 VAC / 220 VAC / 2	30 VAC (default) / 240 VAC ±1%				
requency in battery / frequency converter mode	50 Hz / 60 H	Hz ±0.5 %				
Output current (at 230 VAC)	26 A	43.4 A				
ransfer time at mains outage	0 ms (without	interruption)				
oltage waveform	Sinusoidal, disto	rtion THD <2 %				
Overload response (double conversion mode)	<130 % for 2 min. / 130 – 150 % for 30 s, then auton	natically switches over to electronic bypass: 0 ms				
Crest factor	3:	1				
hort circuit response	Short circuit proof	(3 x I <sub>N</sub> for 100 ms)				
ATTERY						
ype	Sealed, maintenance free (proprietary	y brand), integrated, hot swappable				
ated voltage (linked)	180 VDC	240 VDC				
attery management	Temperature compensated automatic battery test (programm					
Charging time (to 90 % rated capacity)	3 h	ı				
COMMUNICATION						
nterfaces (dual monitoring)	RS232, USB, communication slot (can input contact for emergency shutdown,					
Shutdown software (on CD)	5 network licenses for all common OS (e.	g. Windows, Linux, Mac, Unix, Sun etc.)				
ailure indicators (acoustic/visual)	3 LED's with traffic light display, de (alarms: at mains failure, overload, battery data logger – with clear text disp	charging, battery replacement, fan fault,				
GENERAL DATA		· · · · · · · · · · · · · · · · · · ·				
Efficiency (ECO mode)	>96 %	>97 %				
Efficiency at nominal load double conversion mode)	>92 %	>93 %				
Audible noise (1 m distance)	<55 d	B(A)				
Operating temperature range	0° – 4	0°C				
lumidity	0 – 95 % (without	condensation)				
Operation altitude	Up to 1000 m at	nominal load				
EMC conformity	EN 62010-2	? Class C2				
Product safety	EN 620	040-1				
AC input	Permanent connection via terminals, separa connector unit with removable integrated manual bypa with optional cable er	ss (tor installation or subsequent maintenance of UPS)				
Number of outputs automatically locked	1 x fixed connection on terminal block plus 2 x IEC 320 C13, 1 x IEC 320 C19	1 x fixed connection on terminal block plus 4 x IEC 320 C19				
Housing	Metal casing, blackline with	h aluminum cabinet front				
Dimensions approx. W x H x D (mm) vithout front panel	48.6 (19") x 132 (3 U) x 715 depth with front panel plus 35 mm	48.6 (19") x 220 (5 U) x 715 depth with front panel plus 35 mm				
Dimensions approx. W x H x D (mm) pattery extension unit incl. front panel	482.6 (19") x 13	32 (3 U) x 595				
Veight approx. without batteries	20 kg	32.5 kg				
	46 kg	82.5 kg				
Weight approx. with batteries						
	44.5 kg	63 kg				
Weight approx. with batteries Weight approx. battery extension unit Shipment		anagement software "CompuWatch" (CD)				

#### PROTECT 1







## Online UPS systems for networks and data centers

Protect 1 offers you a highpower UPS system for all critical business applications. Among other fields of use, Protect 1 is suitable for networks, data centers, cash desk systems or building technology.

The VFI topology of Protect 1 protects reliably against all network problems.

#### Switchable in parallel

A compact parallel switch panel ensures the flexible and easy development of a parallel system.

Up to 3 devices can be switched in parallel. Hence, a power increase up to 60 kVA is possible in addition to the combination of power improvement and redundancy.

#### Control and monitoring

The clearly structured screen provides detailed information on all important operating conditions and events.

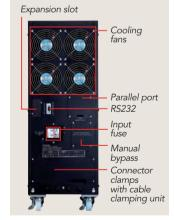
Data is transmitted through an RS232 interface.

With the extension slot, devices such as SNMP (PRO) adapter cards or potential-free contacts can be retrofitted. This supports remote monitoring via web browser and multi-server shutdown.

The special AEG shutdown software "CompuWatch" is included.

- VFI topology (online/double conversion) protects against all network problems
- Static bypass switch (SBS) and foolproof maintenance bypass
- 10, 15 or 20 kVA with spaceefficient, modern design
- n+x technology for active redundancy and/or performance increase
- Performance increase up to 60 kVA through parallel operation of up to 3 devices
- RS232 interface, extension slot e.g. for SNMP adapter card

- Battery systems with an expected lifespan of 10–12 years, according to EUROBAT, are available
- State-of-the-art technology for maximum reliability (DSP, CAN-Bus) and maximum efficiency (high-frequency IGBT)



Protect 1.200 – rear view

LV r	main distributor UPS feed						
<b>\</b>	<b>\</b>	<b>\</b>					
Ž.		1					
ţ,		Ų,					
Parallel t	ield/manual PS sub-distri	bypass butor					

Protect 1 during parallel operation

PROTECT 1	Autonon	ny time (full/half-lo		
Coupled battery cabinets	Protect 1.100	Protect 1.150	Protect 1.200	
1 x Protect 1.100 BP	16/42	÷	-	Port "plug & play" with
2 x Protect 1.100 BP	42/97	-	-	> battery connection wire protected
3 x Protect 1.100 BP	60/134	÷	-	against polarity reversal
1 x Protect 1. BP 20	19/47	10/29	6/19	Battery cabinets, pre-assembled and ready to be connected
2 x Protect 1. BP 20	47/103	29/68	19/47	,
3 x Protect 1. BP 20	78/177	47/103	34/62	Protect 1. BP 20 Period of use of the integrated
4 x Protect 1. BP 20	103/243	68/153	47/103	Period of use of the integrated rechargeable batteries: 10 – 12 years according to
5 x Protect 1. BP 20	138/312	85/202	63/138	EUROBAT

Autonomy times – battery cabinets resemble UPS

Classification VFI SS 111 acc. to IEC 62040-3	Protect 1.100	Protect 1.150	Protect 1.200
	n+x - technolo	egy scalable (parallel switching capacit	y up to 3 units)
Power type rating	10 kVA	15 kVA	20 kVA
	7 kW	10.5 kW	14 kW
art number (UPS without battery)	600 000 4434	600 000 4435	600 000 4436
Part number (battery pack 1.100 BP)	600 000 5097		
Part number (battery pack 1. BP 20)	100 000 1991	100 000 1991	100 000 1991
JPS INPUT			
nput voltage		400 / 230 VAC (3 ph~/N/PE)	
oltage range without battery mode		304 – 478 VAC (Bypass: 176 – 261 VAC)	
requency (automatic selection)		50 Hz / 60 Hz ±4 Hz	
Nains current (system reaction)		λ≥0.95	
Current consumption at nominal load (max.)	13 A / 46 A (bypass)	19 A / 68 A (bypass)	25 A / 91 A (bypass)
IPS OUTPUT	(-) (Fig. 1)	College	(1)
ated output voltage (adjustable)	22	0 VAC / 230 VAC (default) / 240 VAC ±1	%
requency in battery mode		50 Hz / 60 Hz ±0.1 %	
Output current (at 230 VAC)	43.4 A	65.2 A	86.9 A
ransfer time at mains outage		0 ms (without interruption)	
oltage waveform		Sinusoidal, distortion THD <2 %	
Overload response	then automati	<130 % for 10 min. / 130 % for 1 s, c transfer to bypass mode: 0 ms (witho	ut interruption)
Crest factor		3:1	
hort circuit response		Short circuit proof (2.5 x I <sub>N</sub> for 100 ms)	
ATTERY		N N	
ated voltage (linked)		240 VDC	
Charging characteristics	IU – characteristic cui	ve (charging voltage 274 VDC / chargi	ng current max. 4.2 A)
Autonomy time		spandable with external battery modu	
Overload/deep discharge protection		Yes	
COMMUNICATION			
nterfaces	R: Commu	5232 (with status display and data value inication slot (for potential free contact	es) :, SNMP)
Shutdown software (on CD)	5 network licenses fo	or all common OS (e.g. Windows, Linux	, Mac, Unix, Sun etc.)
ailure indicators (acoustic/visual)	Mains failure, o LEC	verload, battery charging, battery repl D bar graph for summary / battery capa	acement, failure acity
GENERAL DATA			
Efficiency AC – AC (at nominal load)		>90 %	
Audible noise (1 m distance)	<55 dB(A)	<60 (	dB(A)
Operating temperature range		0° – 40°C	
lumidity		0 – 95 % (without condensation)	
peration altitude		Up to 1000 m at nominal load	
MC conformity		EN 62040-2 Class C3	
roduct safety		EN 62040-1	
quipment color		Blackline with silver colored front cove	r
Dimensions approx. W x H x D (mm) UPS	2	$60 \times 720 \times 670$ plus interception unit (9)	0)
Dimensions approx. W x H x D (mm) pattery extension unit	260 x 720 x 670 (Protect 1.100 BP)		
	260 x 720 x 810 (Protect 1. BP 20)	260 x 720 x 810 (Protect 1. BP 20)	260 x 720 x 810 (Protect 1. BP 20)
Veight approx. UPS	39 kg	55 kg	55 kg
	135 kg (Protect 1.100 BP)		
Weight approx. battery extension unit	(Frotect 1.100 BF)		
Weight approx. battery extension unit	170 kg (Protect 1. BP 20)	170 kg (Protect 1. BP 20)	170 kg (Protect 1. BP 20)
Weight approx. battery extension unit	170 kg (Protect 1. BP 20)	170 kg (Protect 1. BP 20) lel connection cable, communication of nt software "CompuWatch" (CD), oper	(Protect 1. BP 20)

#### PROTECT 1.M







Front view with swappable module unit technology

#### Modular high-performance UPS for the IT sector

Protect 1.M is a UPS system with maximum reliability and power.

The VFI topology of Protect 1.M protects its systems reliably against all network problems.

#### Modular structure

The compact module structure of Protect 1.M allows you to flexibly upgrade the UPS power up to 24 kVA. The individual 4 kVA modules are hot-swappable, connected modules are automatically detected.

In this way, you can perform system extensions during runtime.

Each individual module is a separate UPS and works independently of a central control mechanism.

#### Intelligent control and monitoring

The powerful communication module of Protect 1.M collects the information of the self-sufficient UPS modules. The clearly designed screen informs you about all important operating conditions.

You can also retrieve and control all technical parameters with the included AEG software "CompuWatch".

#### Main characteristics

- High power reserves through a total performance of max. 24 kVA
- Wide security margins through n+x technology
- Static bypass switch (SBS) and foolproof maintenance bypass
- 3 or 1-phase connection of the entire installation with an automated detector, 1-phase output
- Long autonomy periods available in case of power failure
- Battery cabinets in the Protect 1.M range supplied with 10 to 12 year battery life according to EUROBAT
- Intelligent battery management
- Hot-swappable module for easy replacement during operation
- Module structure to be plugged into a compact tower, assembly in 19" rack possible
- Communication module with LCD, "Dual Monitoring" interface with expansion slot

Expansion slot for relay card with potential-free contacts or SNMP card



Dual monitoring interface

n+x TECHNOLOGY - LEVEL OF REDUNDANCY

Load	Number of UPS modules					
	1 module	2 modules	3 modules	4 modules	5 modules	6 modules
4 kVA	no redundancy	n+1 (4 kVA)	n+2 (8 kVA)	n+3 (12 kVA)	n+4 (16 kVA)	n+5 (20 kVA)
8 kVA		no redundancy	n+1 (4 kVA)	n+2 (8 kVA)	n+3 (12 kVA)	n+4 (16 kVA)
12 kVA			no redundancy	n+1 (4 kVA)	n+2 (8 kVA)	n+3 (12 kVA)
16 kVA				no redundancy	n+1 (4 kVA)	n+2 (8 kVA)
20 kVA					no redundancy	n+1 (4 kVA)
24 kVA						no redundancy

CLASSIFICATION OF THE BATTERY CABINETS AVAILABLE EX WAREHOUSE – IN THE PROTECT 1.M RANGE							
	15 min.	20 min.	30 min.	40 min.	60 min.	75 min.	90 min.
4 kVA	-	-	-	1 x 1.M BP28	1 x 1.M BP42	-	1 x 1.M BP56
8 kVA	1 x 1.M BP28	-	1 x 1.M BP42	1 x 1.M BP56	1 x 1.M BP84	2 x 1.M BP65	1 x 1.M BP84
							1 x 1.M BP42
12 kVA	1 x 1.M BP42	1 x 1.M BP65	-	1 x 1.M BP84	2 x 1.M BP65	-	3 x 1.M BP65
16 kVA	1 x 1.M BP56	-	1 x 1.M BP84	1 x 1.M BP84	2 x 1.M BP84	3 x 1.M BP65	4 x 1.M BP65
				1 x 1.M BP42			
20 kVA	-	1 x 1.M BP84	1 x 1.M BP84	3 x 1.M BP65	2 x 1.M BP84	4 x 1.M BP65	5 x 1.M BP65
			1 x 1.M BP42		1 x 1.M BP42		
24 kVA	1 x 1.M BP84	2 x 1.M BP65	1 x 1.M BP84	2 x 1.M BP84	4 x 1.M BP65	5 x 1.M BP65	6 x 1.M BP65
			1 x 1.M BP42				

Classification VFI SS 111 acc. to IEC 62040-3	Protect 1.040	Protect 1.M			
	UPS Module	System cabinet (max. 6 x 4 kVA)			
Power type rating	4 kVA	24 kVA			
	2.8 kW	16.8 kW			
	n+x tec	hnology			
Part number	600 000 3928	600 000 3930			
JPS INPUT					
nput voltage auto. detection)	230 VAC (1 ph~/N/PE) or 4	100 / 230 VAC (3 ph~/N/PE)			
oltage range without battery mode	160 – 300 VAC (1 ph~) or 277 – 520 VAC (3 ph~)				
requency	50 Hz / 6	O Hz ±4 Hz			
Current consumption (max.)	22 A (1 ph~) or 7.3 A (3 ph~)	132 A (1 ph~) or 44 A (3 ph~)			
ower factor	λ≥	0.98			
JPS OUTPUT					
ated output voltage (adjustable)	220 VAC / 230 VA	AC / 240 VAC ±2 %			
requency in battery mode					
Output current	17.4 A	104.4 A			
ransfer time at mains outage	0 ms (withou	t interruption)			
oltage waveform	Sinusoidal, dist	ortion THD <3 %			
Overload response (online mode)	125 % for 30 s then automatic transfer to bypass	/ 130 % for 2 s, s mode: 0 ms (without interruption)			
Crest factor		: 1			
hort circuit response		of (3 x I <sub>N</sub> for 100 ms)			
BATTERY	Short circuit proc	T (O X I <sub>N</sub> 101 100 IIIS)			
Rated voltage (linked)	120	VDC			
Charging characteristics	<u> </u>	7 VDC / charging current max. 3.5 A/ module)			
Autonomy time		ble with external battery modules			
aconomy time	(available modules	with 28, 42 or 65 Ah) ears acc. to EUROBAT			
Overload/deep discharge protection	Υ	'es			
COMMUNICATION					
nterfaces (dual monitoring)		us display and data values) tential free contacts, SNMP)			
Shutdown software (on CD)	5 network licenses for all common OS (	e.g. Windows, Linux, Mac, Unix, Sun etc.)			
Failure indicators (acoustic/visual)	output parameters (voltage, frequer incl. password protected (	digital display of the input and ncy, capacity etc.), battery parameters detailed failure diagnostics, cation / central failure display			
GENERAL DATA					
Efficiency AC – AC (at nominal load)	>89 %	>88 %			
Audible noise (1 m distance)	<55 dB (A)	<62 dB(A)			
Operating temperature range	0°-	40°C			
lumidity	20 %	- 90 %			
Operation altitude	Up to 1000 m	at nominal load			
MC conformity	EN 62040	-2 Class C3			
roduct safety	EN 6	2040-1			
Nains input	Secured te	rminal block			
onsumer outputs	Secured te	rminal block			
quipment color	Blad	kline			
Dimensions approx. W x H x D (mm) UPS	442 x 965 x 700 (chassis) / ı	module each: 405 x 87 x 530			
Dimensions approx. W x H x D (mm) pattery extension unit	442 x 9	65 x 700			
Veight approx. UPS	75 kg (chassis) +	15 kg per module			
	75 kg (chassis) + 15 kg per module  1 M RP28: 160 kg 1 M RP42: 200 kg 1 M RP56: 255 kg 1 M RP65: 270 kg 1 M RP84: 325 kg				
Weight approx. battery cabinet	1.M BP28: 160 kg, 1.M BP42: 200 kg, 1.M BP56: 255 kg, 1.M BP65: 270 kg, 1.M BP84: 335 kg				
•		6: 255 kg, 1.M BP65: 270 kg, 1.M BP84: 335 kg ware "CompuWatch" (CD), operating instructions			

## REMOTE PANEL.

## EMOTE PANEL, DISTRIBUTION UNITS EXTENSIONS AND ACCESSORIES

#### Remote Panel remote monitoring unit for professional data center management

The remote signal table displays the UPS operating status in real time at a remote monitoring site.

In addition, a bar display informs about the current UPS capacity utilization and/ or in the emergency power operating mode about the remaining available capacity. An acoustic alarm, which can be deactivated, completes the optical display.

The remote monitoring unit can be installed at a distance of up to 500 m from the UPS being monitored.

Data transmission and voltage supply of the remote signal panel are ensured with a conventional patch cable.

The Remote Panel is available for Protect C, Protect D, Protect 1 and Protect 1.M

#### Part number

• Remote Panel: 600 000 5881



Remote Panel

#### Distribution bars for professional data centers

The distribution bar enables you to distribute the UPS outputs among several loads. Different versions support the load connection via Schuko or non-heating sockets (IEC 320 C13 & C19).

Depending on the connection type, the ports are protected against overload - centrally or in pairs. This ensures an extremely effective fulfillment of selected criteria in accordance with specific shutdown conditions.

LEDs display the current operating status of the distribution bar. With the pluggable fastening brackets, the distribution bars are flexibly installed in default rack systems. The fastening brackets can be removed for on-table operation and therefore enable flexible use.

Thanks to the robust aluminum housing, the PDU distribution bars are torsion-resistant and extremely durable.

#### Part numbers

- IEC Distribution Bar: 600 000 9254
- PDU 10-1: 600 000 6829
- PDU 10-2: 600 000 6831
- PDU 16-1: 600 000 6830
- PDU 16-2: 600 000 6832



Sub-distributions

#### MANUAL BYPASS SWITCH, POWER DISTRIBUTION BOX



Manual Bypass Switch



Power Distribution Box

## Manual Bypass Switch unit for maintenance works and tests

The external manual bypass switch for the series Protect A, B.PRO, C, D, 1 and 1.M is used to disconnect the UPS for maintenance works allowing uninterrupted, continuous feed of the connected loads.

Besides the sheer bypass operation, the manual bypass switch also enables a UPS test run. Non-heat device sockets in the output of the smaller devices enable direct feeding of the loads. Space

for a separate, complete sub-distributor is provided by MBS 24000. The external manual bypass unit supports 3 operating modes:

- 1. UPS mode: the loads are fed through the UPS
- 2. Service mode: the loads are directly fed by the power supply system. A UPS test can be run at the same time.

3. Bypass operation: the loads are directly fed by the power supply system. The connected UPS is completely separated from the circuit and can be removed for maintenance and replacement works.

#### Part numbers

MBS 2000: 600 000 3039
MBS 3000: 600 000 3040
MBS 6000: 600 000 5205
MBS 10000: 600 000 7684
MBS 24000: 100 000 2021

#### Power Distribution Box, parallel switch panel, manual bypass and distributor panel

The compact parallel switch panel enables the development of a parallel system without modifying the existing low voltage distribution system. Through the output distribution with up to 24 separately protected and pre-configured circuits, which can be partially integrated in the parallel switch panel, modification of the subdistribution circuit is no longer required.

The panel enables parallel switching of the devices to increase power and/or to achieve redundancy. Each UPS device can be disconnected from the power supply system and also from the safe bar facing the output without interrupting the voltage supply of the loads.

With the integrated manual bypass switch, the complete UPS parallel system can be disconnected, e.g. for maintenance works. In this case, the loads are fed without interruption.

#### Part numbers

PDB Protect C: 100 000 1852
PDB Protect D: 600 001 2436
PDB Protect 1: 100 000 1853

#### SNMP (PRO/MINI) CARD, ENVIRONMENT MANAGER



SNMP (PRO/mini) card

#### SNMP (PRO/mini) card Network-based UPS management

SNMP adapters are communication extensions for the UPS series starting from Protect B. PRO. All versions support monitoring of UPS devices via the web.

If needed, a phased shutdown of all relevant servers in the network is possible. Via Wake-up-on-LAN, the servers can be re-activated. This enables an automated shutdown and reboot of the system. The UPS can also be configured and monitored by network management software with the integrated SNMP agent according to RFC1628.

The PRO and mini version of the SNMP adapter further enables the integration of features such as area access control, air condition or smoke and/or fire detectors. In addition, temperature and humidity can be measured and administered by means of optical sensors.

The SNMP PRO adapter enables, among other features, the connection of an intelligent load management distributor.

#### Part numbers

- SNMP adapter: 600 000 4036
- SNMP-PRO adapter: 600 000 1271
- SNMP-mini adapter: 600 000 8668
- Digital temperature sensor: 800 002 0878
- Digital combi sensor for temperature and humidity: 800 002 2493
- External relay board: 800 002 5994
- Load management distributor: 800 000 6684



Environment Manager

#### Environment Manager Management unit for several environmental sensors

The Environment Manager is designed as a system extension for the SNMP-PRO and SNMP-mini adapter. It is a universally applicable device for the administration of sensors. A total of 8 analog sensor units, 4 digital inputs and 4 digital outputs can be managed.

Each type of sensor unit can be connected, e.g. for temperature, humidity, pressure, tank level, chemical concentration or similar features. The incoming signal voltages only need to be within the specified parameter range: 0 – 10 V for analog inputs, 30 V 500 mA for digital in- and outputs. The digital inputs can, under normal circumstances, be configured optionally as N/O or N/C contacts.

#### Part number

• Environment Manager: 800 002 2488

#### BUILDING MANAGEMENT, RELAY CARD



Building management

## Building management sensors for environmental data

With monitoring sensors for environmental data, you can upgrade the UPS management to a complete building management system for your data center. All devices are compact and equipped with a 5 m RJ12 connection cable.

#### Temperature sensor

Measurement range:  $0 \,^{\circ}\text{C} - +100 \,^{\circ}\text{C}, \pm 1\%$ 

#### Combi sensor

Measurement range: temperature  $0 \,^{\circ}\text{C} - +100 \,^{\circ}\text{C}, \pm 1\%$  relative humidity  $0 - 100 \,^{\circ}\text{M}, \pm 5 \,^{\circ}\text{M}$ 

#### Motion sensor

Coverage: 14m x 14m, 90°

#### Smoke sensor

Smoke detector with photocell

#### Acoustic alarm

Signaling through Piezo buzzer, approx. 85 dB(A)

#### Optical alarm

Signaling through stroboscope light

#### Part numbers

- Temperature sensor: 800 002 2489
- Combi sensor for temperature and humidity: 800 002 2492
- Motion sensor: 800 002 2494
- Smoke sensor: 800 002 2495
- Piezo alarm: 600 000 7361
- Stroboscope alarm: 600 000 7362



Relay card

#### Relay card Communication through potentialfree contacts

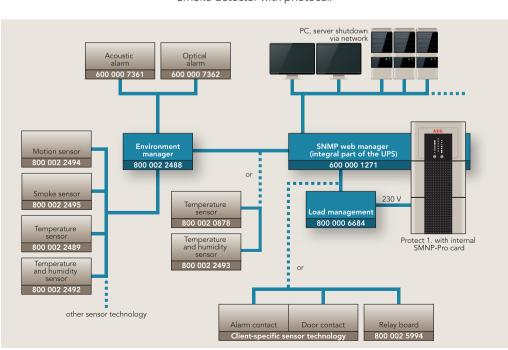
The relay card is an option for the UPS series starting from Protect B. PRO.

It provides potential-free contacts at the outputs, which can be configured optionally as N/O or N/C contacts and which can be used as binary input for the SPS or building control systems.

Tapping occurs via a sub-Dslot and, in case of the programmable PRO design, via a clamping block designed for supply voltage potential.

#### Part numbers

- Relay card mini: 600 000 9252
- Relay card standard: 600 000 3932
- Relay card PRO: 600 000 9253



#### COMPUWATCH





#### "CompuWatch" – shutdown and UPS management software

"CompuWatch" is based on the TCP/IP network protocol and can therefore be used in non-standard networks. "CompuWatch" allows you to shut down server and computer systems with diverse operating systems safely and automatically when needed.

Through the intelligent communication link between the UPS, the server and the existing network topology, information is forwarded by means of security mechanisms to all server and computer systems powered by the UPS. This is where the information is processed in the software modules. Phased shutdowns are possible if the software modules on the respective servers are configured accordingly.

All "CompuWatch" modules work as a service and/or backend process. Individual procedures can be launched through shellscript and/or batch programming.

With the "CompuWatch" client, a graphical front end for Microsoft Windows operating systems, you can monitor and control all UPS installations connected to the network. It is also possible to control the network using the scheduler.

AEG Power Solutions products provide you with a complete, one-stop-shop security solution for networks:

- Software in client/ server technology
- Integration in the operating system as a back end process or service

- Supports RS232, USB and network interface in the UPS devices
- User-friendly, easy installation and configuration
- Multi-server-shutdown in standard and nonstandard networks
- Programmable activities thanks to a scheduling mechanism
- Password-protected control functions
- User-friendly front end to monitor UPS devices, locally and through the network
- Selectable bar displays for measured values
- Automated shutdown of server and computer systems
- Supports the Wake-upon-LAN function for sequential reboots
- Adaptable shutdown procedure through shell script and batch files
- Notification of events by network message, e-mail and text message
- Freely configurable event manager
- Logging of all UPS and computing events based on date and time
- Supports the most important operating systems on different platforms. The recent overview can be found on www.aegps.com



## SOFTWARE UNMS



#### "UNMS" – network management software for UPS devices

With the network management software for UPS devices "UNMS", you can easily monitor and control higher numbers of UPS systems in different networks.

The software gives the administrator an overview over all installed UPS systems and informs about the operating conditions at the individual sites. This enhances security and availability. Centralized administration of the installation is possible.

If there is a problem in one of the UPS units, the "UNMS" software informs the administrator, optionally and on request, by network message, e-mail or text message.

The administrator can immediately take appropriate counter-measures.

The network management software supports all common web browsers and gives administrators the necessary flexibility to manage larger networks. UPS status information, log history and reports can be viewed anywhere in the web browser.

#### Main characteristics

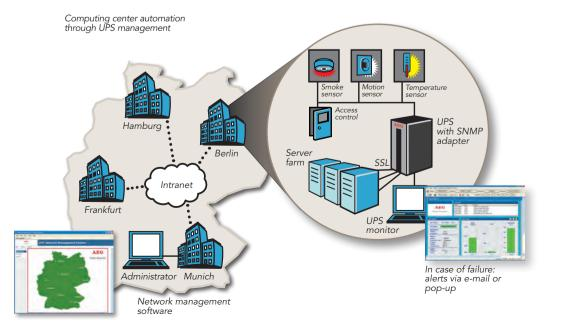
- Web-based remote monitoring of power supply systems in the network
- Easy administration of complex power supply infrastructures

- Notification about events by means of network messages, e-mails or text messages
- Logging of all events in a logbook
- Graphics for statistical evaluation
- Customer-specific adaptations with background graphics possible

#### Complete solutions

With the "UNMS" software for remote administration in connection with "CompuWatch", you can create a standardized management system to run several data centers. The optional sensors enable you to also monitor environmental data and hence to create a comprehensive solution.

- Environmental control with sensors, e.g. for temperature, humidity, smoke and motion detectors
- Secure communication between UPS and server through SSL encryption
- Local alarm through actuators such as alarm lights or acoustic signaling devices
- Alerts via network messages, e-mail or text messages
- Completely automated server management by means of programmable events



## AEG POWER YOUR POWE SOLUTIONS PARTNER - ALSO FOR SERVICES

#### Service for the compact UPS series

On the basis of our high standards and decades of experience, we also provide affordable, efficient and fast services.

During the first 24 months after the purchase of new equipment, we offer a nationwide replacement

service in advance for devices and batteries of the compact UPS series (Protect Home / alpha / A / B. PRO / C / D / 1 / 1.M).

Additional service packages adapted to the users' needs are directly available at the UPS point of sale. They offer optimal cost control during a period of up to 60 months.

The following service packages are available:

#### **Pro-Care Garant**

In addition to the standard 24 month warranty, an extension to 36 months is available.

Please contact your **AEG Power Solutions** represantative if you are interested.

#### **Pro-Care Garant PLUS**

With Pro-Care Garant PLUS, the warranty is extended to 60 months starting from the date of purchase.

The option can be acquired within the first year after purchase of the equipment and includes up-front replacement of the UPS during the entire warranty period.

Pro-Care Garant PLUS is available for the series Protect C, Protect D, Protect 1 und Protect 1.M.

#### **Pro-Care Start** Commissioning

**AEG Power Solutions** provides you with a professional commissioning services to ensure that your system is ready for use.

Our experts commission your system in accordance with the relevant norms and conduct rigorous functional tests. Thanks to Pro-Care Start Commissioning, you will also benefit from comprehensive protection covered by the manufacturer's warranty.







### CHOOSE YOUR UPS

## NEW CONFIGURATOR FOR 1-PHASE UPS SOLUTIONS

## The right UPS solution is just a few clicks away!

With the new UPS Configurator you can quickly find the right UPS system for your requirements. The web app works in all common browsers and runs on PCs, tablets and mobile phones.

Bookmark **www.aegps.com/ ups-configurator** or scan the QR code.

Besides the basic calculation based on load and autonomy time, you can find a futureproof solution with power reserve and redundancy. Use the optional filters for form, technology, connectors and accessories.

The Configurator shows you the results for best price, best value and best performance. You choose which fits to your application.

Send the results directly as an enquiry or contact our sales team directly from the app – even on mobile devices.





http://www.aegps.com/ups-configurator



#### **AEG Power Solutions**

Approach your local AEG Power Solutions representative for further support. Contact details can be found on:

www.aegps.com

